Heterogeneous Stream Processing for Disaster Detection and Alarming

Ryan Stern

stern@cs.colostate.edu

Big Data Lab
Department of Computer Science
Colorado State University

Outline

- Background
- System Goals
- System Architecture

Background

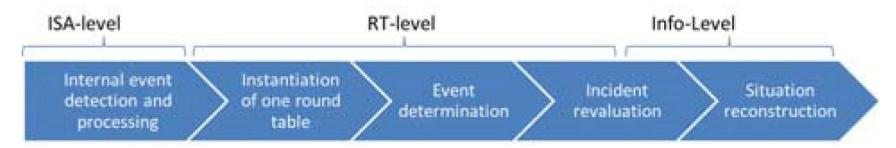
- Gather information from heterogeneous streams:
 - Mobile network utilization data
 - Twitter and other social media streams
 - Bus and train networks
 - Streams represent spatial time series
- Spatial time series: (attribute, event, time, location)
- Event: (event_i, object_n, time_n, location_n)
- Trajectory: (object_i, time_n, location_n)
- Automated fusion of heterogeneous stream is challenging:
 - Various data formats
 - Different spatiotemporal resolutions
 - Privacy concerns

System Goals

- Distributed
- Operate in real time
- Detect incidents by fusing information from multiple streams
- Combine related low-level incidents into high-level situations
- Scale with increasing number of data sources
- Handle uncertainty in the data
- Privacy preserving

System Architecture

- System consists of four layers:
 - Input layer
 - Capture input sensor streams
 - Intelligent Sensor Agents
 - Computation layer
 - Round Tables
 - Complex Event Processors
 - Output layer

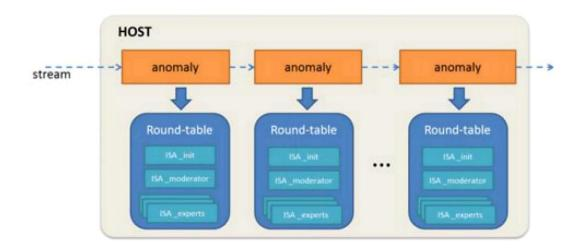


Intelligent Sensor Agents (ISA)

- Responsible for cleaning data and detecting incident events
- May be deployed remotely or locally
 - Decentralization of data
 - To address privacy concerns and legal constraints
 - Shares abstract events with the rest of the system
- Specific to a each type of sensor
 - Able to understand the data format, acting as a translator
 - Individual storage strategies
- Produces events that the Round Tables are able to understand

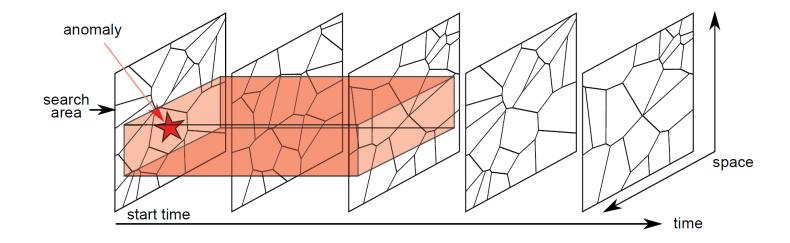
Round Tables (RT)

- Responsible for identifying, confirming, and labeling events
- Accomplished by fusing information from multiple ISAs
 - Iteratively queries information from participant ISAs to improve confidence in the incident being investigated
 - Where it gets its name: "A round table meeting of experts"

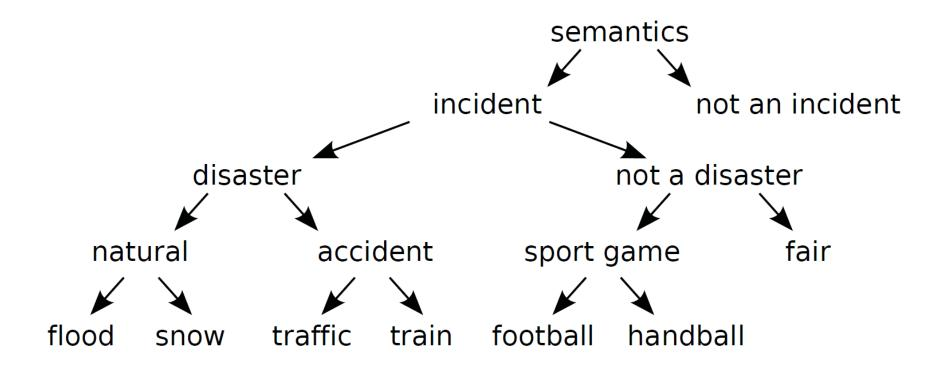


Round Tables (RT)

- Uses Maximum Likelihood to refine events
 - Iteratively compares candidate solution to find a local maximum
- The Round Tables may be unable to come to a decision
 - Able to request help from an expert or a crowd



Round Tables (RT)



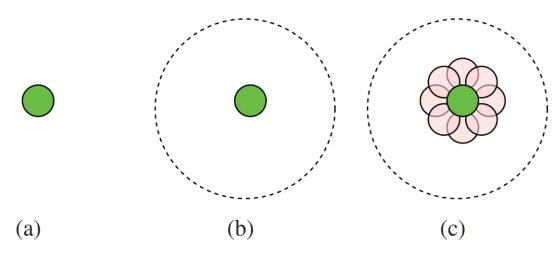
Round Table Manager (RTM)

- Responsible for creating Round Tables
 - To prevent duplicate Round Tables from being created for the same incident
- Round Tables are created
 - When an anomaly is detected by an ISA
 - On the request of a human expert
- Assigns ISAs to Round Tables

Detection Example

- 1) An ISA detects an anomaly
- 2) The ISA requests the RTM to set up a RT session instance
- 3) The RTM selects multiple ISAs that may help evaluate the anomaly
- 4) The initiator ISA presents its finding to the RT
- 5) The RT iteratively requests information from the invited ISAs
- 6) The ISAs explore their sensor data history to verify an event
- 7) The RT receives and integrates information provided by each ISA
- 8) The most precise description of the anomaly is distilled
- 9) The RT sends decision information to the Complex Event Processor

Detection Example



- <(lat, long, radius), [starttime, endtime], {eventType, likelihood}>
- <(6.51, 9.87, 1500), [12:00, 13:20], {<incident, 1>,<not incident, 0.2>}>
- <(6, 9, 10000), [12:00, now], {<soccer game, 1>, <handball, 0.2>, <disaster, 0.1>,<not incident, 0.2>}>
- {<soccer game, 1>,<handball, 0.2>,<disaster, 0.1>,<not incident, 0.04>}

Questions?

SLIDE SIDE

SLIDE OVER