Chapter 7: Single-Dimensional Arrays

CS1: Java Programming Colorado State University

Original slides by Daniel Liang Modified slides by Chris Wilcox



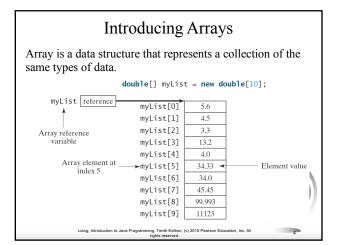
Opening Problem

Read one hundred numbers, compute their average, and find out how many numbers are above the average.



Objectives

- To describe why arrays are necessary in programming (§7.1).
- To declare array reference variables and create arrays (§§7.2.1–7.2.2).
- To obtain array size using arrayRefVar.length and know default values in an array (§7.2.3).
- To access array elements using indexes (§7.2.4).
- To declare, create, and initialize an array using an array initializer (§7.2.5).
- To program common array operations (displaying arrays, summing all elements, finding the minimum and maximum elements, random shuffling, and shifting elements) ($\S7.2.6$).
- To simplify programming using the foreach loops (§7.2.7).
- To apply arrays in application development (AnalyzeNumbers, DeckOfCards) (§§7.3–7.4).
- To copy contents from one array to another (§7.5).
- To develop and invoke methods with array arguments and return values (§§7.6–7.8).
- To define a method with a variable-length argument list (§7.9).
- To search elements using the linear (§7.10.1) or binary (§7.10.2) search algorithm
- To sort an array using the selection sort approach (§7.11).
- To use the methods in the java.util.Arrays class (§7.12).
- To pass arguments to the main method from the command line (§7.13).



Declaring Array Variables

Example:

double[] myList;

 ◆ datatype arrayRefVar[]; // This style is allowed, but not preferred

Example:

double myList[];

Liang, Introduction to Java Programming, Tenth Edition, (c) 2015 Pearson Education, Inc. All

Creating Arrays

arrayRefVar = new datatype[arraySize];

Example:

myList = new double[10];

myList[0] references the first element in the array.
myList[9] references the last element in the array.

Liang, Introduction to Java Programming, Tenth Edition, (c) 2015 Pearson Education, Inc. A

Declaring and Creating in One Step

+ datatype[] arrayRefVar = new
 datatype[arraySize];

double[] myList = new double[10];

+ datatype arrayRefVar[] = new
 datatype[arraySize];

double myList[] = new double[10];



The Length of an Array

Once an array is created, its size is fixed. It cannot be changed. You can find its size using

arrayRefVar.length

For example,

myList.length returns 10



Liang, Introduction to Java Programming, Tenth Edition, (c) 2015 Pearson Education, Inc. All rights reserved.

Default Values

When an array is created, its elements are assigned the default value of

<u>0</u> for the numeric primitive data types, '\u0000' for char types, and false for boolean types.



Liang, Introduction to Java Programming, Tenth Edition, (c) 2015 Pearson Education, Inc. All

Indexed Variables

The array elements are accessed through the index. The array indices are *0-based*, i.e., it starts from 0 to arrayRefVar.length-1. In the example in Figure 6.1, myList holds ten double values and the indices are from 0 to 9.

Each element in the array is represented using the following syntax, known as an *indexed variable*:

arrayRefVar[index];

Liang, Introduction to Java Programming, Tenth Edition, (c) 2015 Pearson Education, Inc. Al

Using Indexed Variables

After an array is created, an indexed variable can be used in the same way as a regular variable. For example, the following code adds the value in myList[0] and myList[1] to myList[2].

myList[2] = myList[0] + myList[1];



Liang, Introduction to Java Programming, Tenth Edition, (c) 2015 Pearson Education, Inc. All rights reserved.

Array Initializers

→ Declaring, creating, initializing in one step: double[] myList = {1.9, 2.9, 3.4, 3.5};

This shorthand syntax must be in one statement.



Liang, Introduction to Java Programming, Tenth Edition, (c) 2015 Pearson Education, Inc. All

Declaring, creating, initializing Using the Shorthand Notation

```
double[] myList = \{1.9, 2.9, 3.4, 3.5\};
```

This shorthand notation is equivalent to the following statements:


```
double[] myList = new double[4];
myList[0] = 1.9;
myList[1] = 2.9;
myList[2] = 3.4;
myList[3] = 3.5;
Liang, Introduction to Java Programming, Tenth Edition, (c) 2015 Pearson Education, Inc. All
```

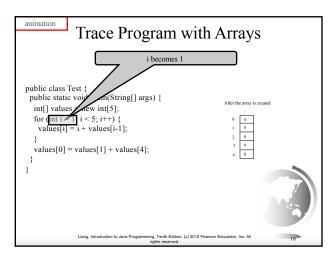
CAUTION

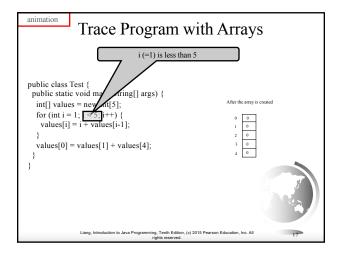
Using the shorthand notation, you have to declare, create, and initialize the array all in one statement. Splitting it would cause a syntax error. For example, the following is wrong:

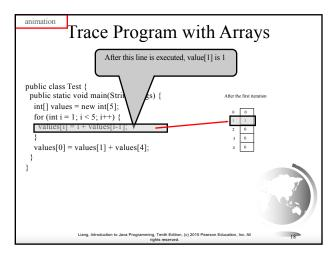
```
double[] myList;
myList = {1.9, 2.9, 3.4, 3.5};
```

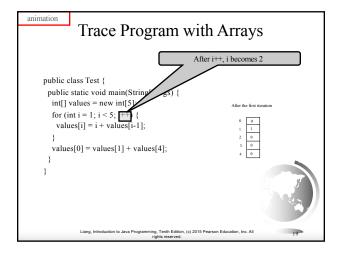
Liang, Introduction to Java Programming, Tenth Edition, (c) 2015 Pearson Education, Inc. All rights reserved.

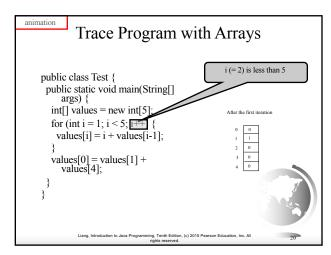


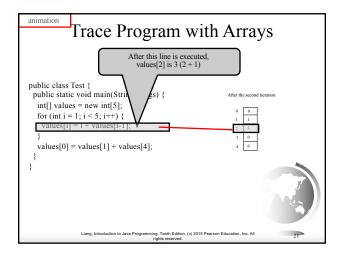


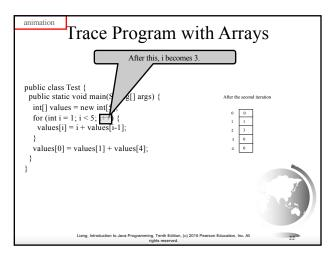


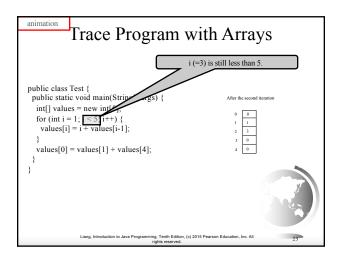


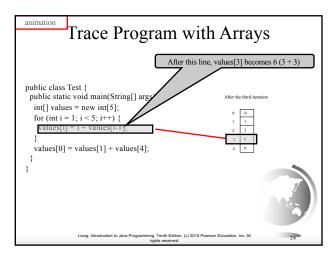


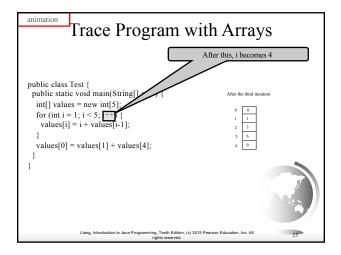


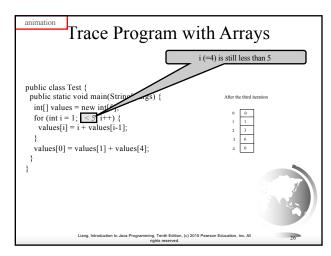





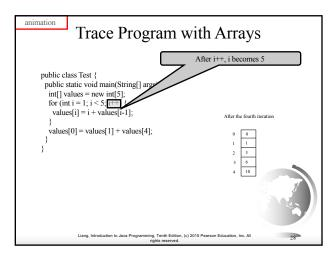


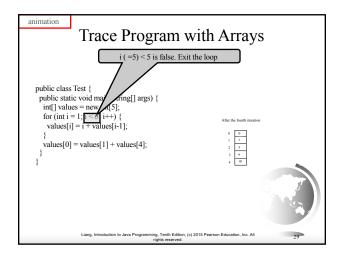


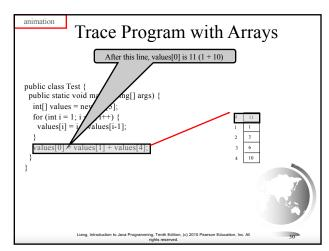












Processing Arrays

See the examples in the text.

- 1. (Initializing arrays with input values)
- 2. (Initializing arrays with random values)
- 3. (Printing arrays)
- 4. (Summing all elements)
- 5. (Finding the largest element)
- 6. (Finding the smallest index of the largest element)
- 7. (Random shuffling)
- 8. (Shifting elements)



Initializing arrays with input values

java.util.Scanner input = **new** java.util.Scanner(System.in);
System.out.print("Enter " + myList.length + " values: "); **for** (**int** i = 0; i < myList.length; i++)
myList[i] = input.nextDouble();

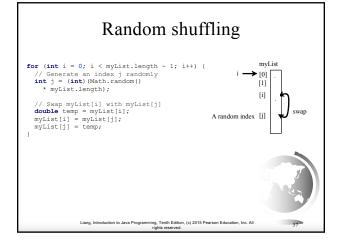
```
Initializing arrays with random values  \begin{aligned} & \text{for (int } i = 0; \ i < \text{myList.length; } i + +) \ \{ \\ & \text{myList[} i] = \text{Math.random()} * 100; \\ \} \end{aligned}
```


```
Printing arrays  \begin{aligned} & \text{for (int } i = 0; \ i < myList.length; \ i++) \ \{ \\ & \text{System.out.print(myList[i] + " ");} \\ \} \end{aligned}
```

```
Summing \ all \ elements double \ total = 0; for \ (int \ i = 0; \ i < myList.length; \ i++) \ \{ total \ += myList[i]; \} Liang. Introduction to Java Programming, Tenth Edition, (c) 2015 Pearson Education, Inc. All rights reserved.
```

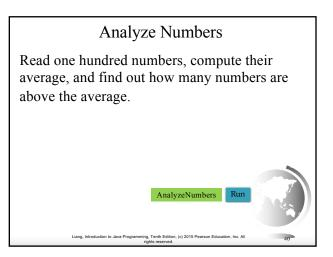
```
Finding the largest element

double max = myList[0];
for (int i = 1; i < myList.length; i++) {
   if (myList[i] > max) max = myList[i];
}
```




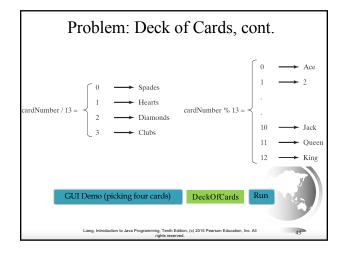



Enhanced for Loop (for-each loop) JDK 1.5 introduced a new for loop that enables you to traverse the complete array sequentially without using an index variable. For example, the following code displays all elements in the array myList: for (double value: myList) System.out.println(value); In general, the syntax is for (elementType value: arrayRefVar) { // Process the value } You still have to use an index variable if you wish to traverse the array in a different order or change the elements in the array.

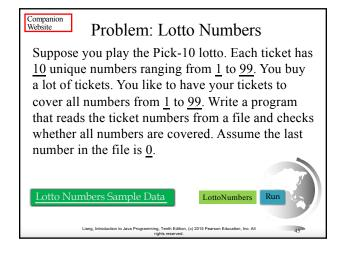



Problem: Deck of Cards The problem is to write a program that picks four cards randomly from a deck of 52 cards. All the cards can be represented using an array named deck, filled with initial values 0 to 51, as follows: int[] deck = new int[52]; // Initialize cards for (int i = 0; i < deck.length; i++) deck[i] = i; DeckOfCards Run Liang, Introduction to Java Programming, Tenth Edition, (c) 2015 Pearson Education, Inc. All rights reserved.

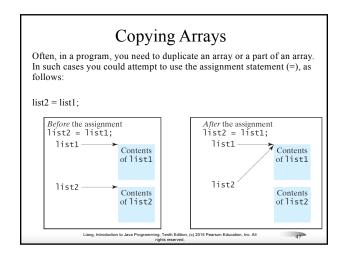


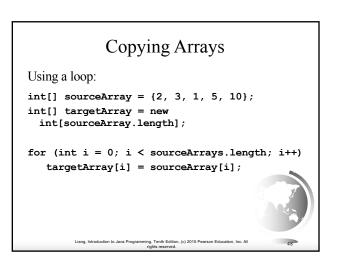












The arraycopy Utility

arraycopy(sourceArray, src_pos, targetArray, tar pos, length);

Example:

System.arraycopy(sourceArray, 0, targetArray, 0, sourceArray.length);



```
Passing Arrays to Methods
public static void printArray(int[] array)
for (int i = 0; i < array.length; i++) {</pre>
    System.out.print(array[i] + "
        Invoke the method
        int[] list = {3, 1, 2, 6, 4, 2};
        printArray(list);
                 Invoke the method
                 printArray(new int[]{3, 1, 2, 6, 4,
                                     Anonymous array
```

Anonymous Array

The statement

printArray(new int[]{3, 1, 2, 6, 4, 2});

creates an array using the following syntax:

new dataType[]{literal0, literal1, ..., literalk};

There is no explicit reference variable for the array. Such array is called an anonymous array.

Pass By Value

Java uses pass by value to pass arguments to a method. There are important differences between passing a value of variables of primitive data types and passing arrays.

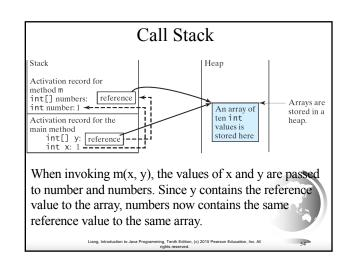
- ◆ For a parameter of a primitive type value, the actual value is passed. Changing the value of the local parameter inside the method does not affect the value of the variable outside the method.
- + For a parameter of an array type, the value of the parameter contains a reference to an array; this reference is passed to the method. Any changes to the array that occur inside the method body will affect the original array that was passed as the argument.

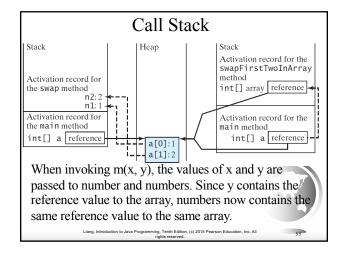
 Liang, Introduction to Java Programming, Tenth Edition, (c) 2015 Pearson Education, Inc. All rights macroed.

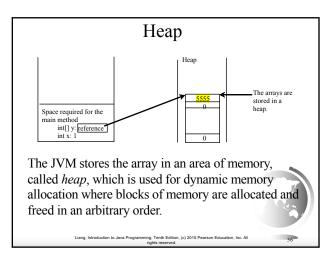
```
public class Test {
  public static void main(String[] args) {
    int x = 1; // x represents an int value
    int[] y = new int[10]; // y represents an array of int values
    m(x, y); // Invoke m with arguments x and y

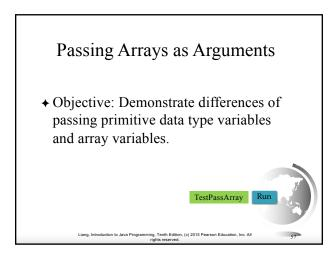
    System.out.println("x is " + x);
    System.out.println("y[0] is " + y[0]);
}

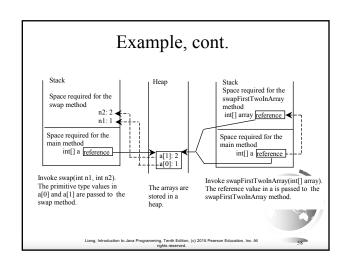
public static void m(int number, int[] numbers) {
    number = 1001; // Assign a new value to number
    numbers[0] = 5555; // Assign a new value to numbers[0]
}
```

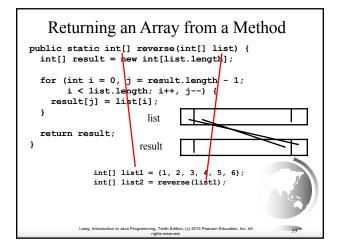





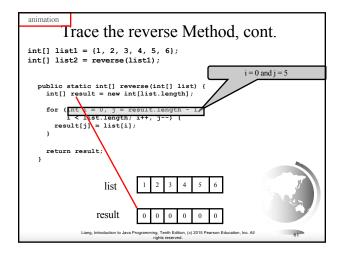


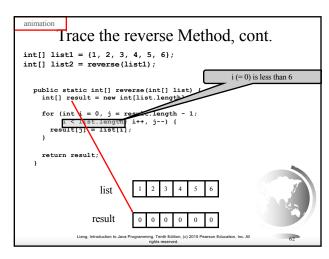


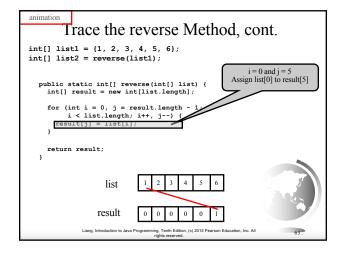





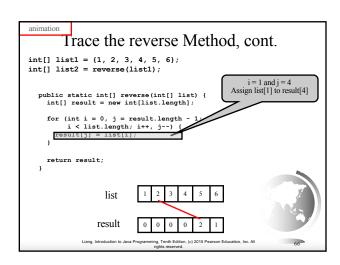


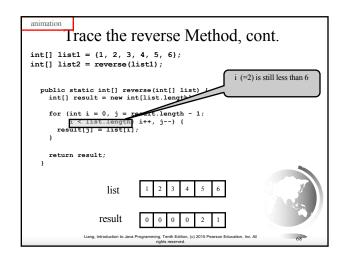


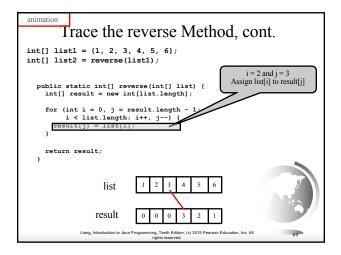


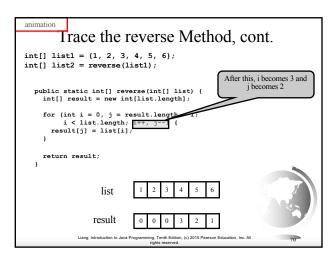




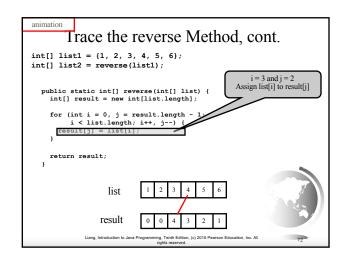


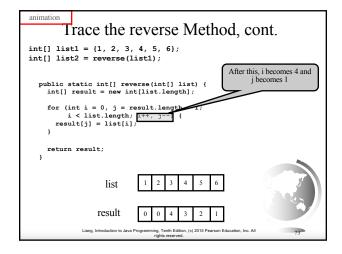





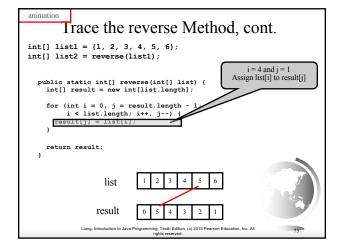


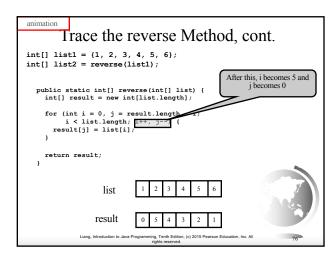
```
| Trace the reverse Method, cont.
| int[] listl = {1, 2, 3, 4, 5, 6}; | int[] list2 = reverse(list1); | i (=3) is still less than 6 | int[] result = new int[list.length] | int[] result[] | int[] | i
```

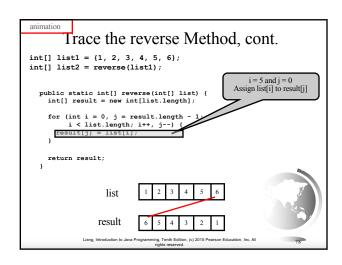





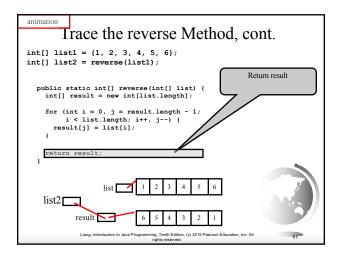


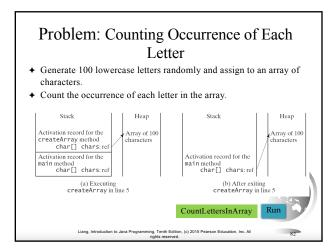












Variable-Length Arguments You can pass a variable number of arguments of the same type to a method. VarArgsDemo VarArgsDemo Run Liang, Introduction to Java Programming, Tenth Editor, (2) 2015 Pearson Education, Inc. All rights reserved.


Searching Arrays

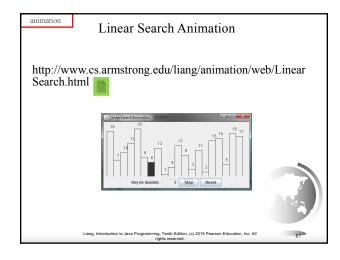
Searching is the process of looking for a specific element in an array; for example, discovering whether a certain score is included in a list of scores. Searching is a common task in computer programming. There are many algorithms and data structures devoted to searching. In this section, two commonly used approaches are discussed, *linear search* and *binary search*.

Linear Search

The linear search approach compares the key element, <u>key</u>, *sequentially* with each element in the array <u>list</u>. The method continues to do so until the key matches an element in the list or the list is exhausted without a match being found. If a match is made, the linear search returns the index of the element in the array that matches the key. If no match is found, they search returns -1.

Liang, Introduction to Java Programming, Tenth Edition, (c) 2015 Pearson Education, Inc. All rights reserved.





From Idea to Solution /** The method for finding a key in the list */ public static int linearSearch(int[] list, int key) { for (int i = 0; i < list.length; i++) if (key == list[i]) return i; return -1; } Trace the method int[] list = {1, 4, 4, 2, 5, -3, 6, 2}; int i = linearSearch(list, 4); // returns 1 int j = linearSearch(list, -4); // returns 5 Liang, Introduction to Java Programming, Tenth Educa (c) 2015 Pearson Education, Inc. All 88

Binary Search

For binary search to work, the elements in the array must already be ordered. Without loss of generality, assume that the array is in ascending order.

e.g., 2 4 7 10 11 45 50 59 60 66 69 70 79

The binary search first compares the key with the element in the middle of the array.


Liang, Introduction to Java Programming, Tenth Edition, (c) 2015 Pearson Education, Inc. All

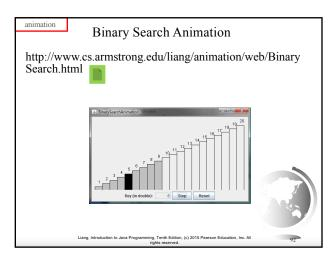
Binary Search, cont.


Consider the following three cases:

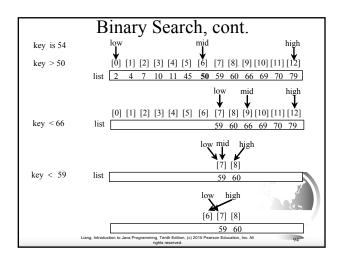
- ◆ If the key is less than the middle element, you only need to search the key in the first half of the array.
- ◆ If the key is equal to the middle element, the search ends with a match.
- → If the key is greater than the middle element, you only need to search the key in the second half of the array.

Liang, Introduction to Java Programming, Tenth Edition, (c) 2015 Pearson Education, Inc. Al rights reserved.









Binary Search, cont.

The binarySearch method returns the index of the element in the list that matches the search key if it is contained in the list. Otherwise, it returns

-insertion point - 1.

The insertion point is the point at which the key would be inserted into the list.

Liang, Introduction to Java Programming, Tenth Edition, (c) 2015 Pearson Education, Inc. Al

From Idea to Soluton

```
/** Use binary search to find the key in the list */
public static int binarySearch(int[] list, int key) {
  int low = 0;
  int high = list.length - 1;

while (high >= low) {
  int mid = (low + high) / 2;
  if (key < list[mid])
    high = mid - 1;
  else if (key == list[mid])
    return mid;
  else
    low = mid + 1;
}

return -1 - low;
}
```

The Arrays.binarySearch Method Since binary search is frequently used in programming, Java provides several overloaded binarySearch methods for searching a key in an array of int, double, char, short, long, and float in the java.util.Arrays class. For example, the following code searches the keys in an array of numbers and an array of characters. int[] list = {2, 4, 7, 10, 11, 45, 50, 59, 60, 66, 69, 70, 79}; System.out.printfn("Index is java.util.Arrays.binarySearch(list, 11)); Return is 4 char[] chars = {'a', 'e', 'g', 'x', 'y', 'z'}; System.out.printfn("Index is java.util.Arrays.binarySearch(chars, 't')); Return is -4 (insertion point is 3, so return is -3-1) For the binarySearch method to work, the array must be pre-sorted in increasing order.

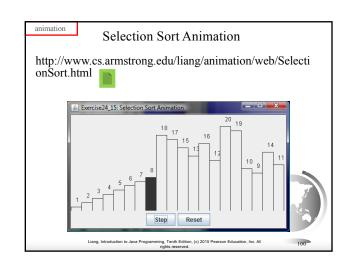
Sorting Arrays

Sorting, like searching, is also a common task in computer programming. Many different algorithms have been developed for sorting. This section introduces a simple, intuitive sorting algorithms: *selection sort*.



Liang, Introduction to Java Programming, Tenth Edition, (c) 2015 Pearson Education, Inc. All rights reserved.

Selection Sort Selection sort finds the smallest number in the list and places it first. It then finds the smallest number remaining and places it second, and so on until the list contains only a single number. Select 1 (the smallest) and swap it with 2 (the first) in the list. The number 1 is now in the correct position and thus no longer needs to be considered. The number 2 is now in the correct position and thus no longer needs to be considered. The number 4 is now in the correct position and thus no longer needs to be considered. The number 5 is now in the correct position and thus no longer needs to be considered. The number 5 is now in the correct position and thus no longer needs to be considered. The number 5 is now in the correct position and thus no longer needs to be considered. The number 5 is now in the correct position and thus no longer needs to be considered. The number 5 is now in the correct position and thus no longer needs to be considered. The number 6 is now in the correct position and thus no longer needs to be considered. The number 6 is now in the correct position and thus no longer needs to be considered. The number 6 is now in the correct position and thus no longer needs to be considered. The number 6 is now in the correct position and thus no longer needs to be considered. The number 6 is now in the correct position and thus no longer needs to be considered. Select 4 (the smallest) and swap it with 9 (the first) in the remaining list. Solice 4 (the smallest) and swap it with 9 (the first) in the remaining list. Solice 5 (the smallest) and swap it with 9 (the first) in the remaining list. Solice 6 (the smallest) and swap it with 9 (the first) in the remaining list. Solice 6 (the smallest) and swap it with 9 (the first) in the remaining list. Solice 6 (the smallest) and swap it with 9 (the first) in the remaining list. Solice 6 (the smallest) and swap it with 9 (the first) in the remaining list.



```
From Idea to Solution
for (int i = 0; i < list.length; i++) {
 or (int 1 = 0; 1 < list.length; 1++) {
    select the smallest element in list[i..listSize-1];
    swap the smallest with list[i], if necessary;
    // list[i] is in its correct position.

// The next iteration apply on list[i+1..listSize-1]
      list[0] list[1] list[2] list[3] ...
                                                                                     list[10]
                    Liang, Introduction to Java Programming, Tenth Edition, (c) 2015 Pearson Education, Inc. All rights reserved.
```

```
for (int i = 0; i < listSize; i++) {
    select the smallest element in list[i..listSize-I];
    swap the smallest with list[i], if necessary;
    // list[i] is in its correct position.
    // The next iteration apply on list[i..listSize-I]
}

Expand

double currentMin = list[i];
    int currentMinIndex = i;
    for (int j = i; j < list.length; j++) {
        if (currentMin > list[j]) {
            currentMin = list[j];
            currentMin = list[j];
            currentMinIndex = j;
        }
    }
}

Liang, Introduction to Java Programming, Tenth Edition, (c) 2015 Pearson Education, Inc. All lights reserved.
```

```
for (int i=0; i< listSize; i++) {
    select the smallest element in list[i..listSize-1];
    swap the smallest with list[i]; if necessary;

    // list[i] is in its correct position.

    // The next iteration apply on list[i..listSize-1]

    Expand

    if (currentMinIndex !=i) {
        list[currentMinIndex] = list[i];
        list[i] = currentMin;
    }

    Liang, Introduction to Java Programming, Tenth Edition, (c) 2015 Pearson Education, Inc. All rights reserved.
```


The Arrays.sort Method

Since sorting is frequently used in programming, Java provides several overloaded sort methods for sorting an array of int, double, char, short, long, and float in the java.util.Arrays class. For example, the following code sorts an array of numbers and an array of characters.

```
double[] numbers = {6.0, 4.4, 1.9, 2.9, 3.4, 3.5}; java.util.Arrays.sort(numbers);
```

```
char[] chars = {'a', 'A', '4', 'F', 'D', 'P'};
java.util.Arrays.sort(chars);
```

Java 8 now provides Arrays.parallelSort(list) that utilizes the multicore for fast sorting.

iang, Introduction to Java Programming, Tenth Edition, (c) 2015 Pearson Education, Inc. All

The Arrays.toString(list) Method

The Arrays.toString(list) method can be used to return a string representation for the list.



Liang, Introduction to Java Programming, Tenth Edition, (c) 2015 Pearson Education, Inc. Al

Pass Arguments to Invoke the Main Method



Liang, Introduction to Java Programming, Tenth Edition, (c) 2015 Pearson Education, Inc. All

Main Method Is Just a Regular Method

You can call a regular method by passing actual parameters. Can you pass arguments to $\underline{\text{main}}$? Of course, yes. For example, the main method in class \underline{B} is invoked by a method in \underline{A} , as shown below:

```
Command-Line Parameters

class TestMain {
   public static void main(String[] args) {
        ...
   }
}

java TestMain arg0 arg1 arg2 ... argn
```

Processing Command-Line Parameters

In the main method, get the arguments from args[0], args[1], ..., args[n], which corresponds to arg0, arg1, ..., argn in the command line.



iang, Introduction to Java Programming, Tenth Edition, (c) 2015 Pearson Education, Inc. All

Problem: Calculator

◆ Objective: Write a program that will perform binary operations on integers. The program receives three parameters: an operator and two integers.

> java Calculator 2 + 3 java Calculator 2 - 3 java Calculator 2 / 3 java Calculator 2 . 3

